Designation: D 3543 - 93 (Reapproved 2002)

Standard Test Method for Metal Glide Adhesion¹

This standard is issued under the fixed designation D 3543; the number immediately following the designation indicates the year of original adoption or, in the case of revision, the year of last revision. A number in parentheses indicates the year of last reapproval. A superscript epsilon (ϵ) indicates an editorial change since the last revision or reapproval.

1. Scope

- 1.1 This test method² covers a laboratory procedure for determining damage resulting from metal glide adhesion on floor surfaces.
- 1.2 The values stated in SI units are to be regarded as the standard.
- 1.3 This standard does not purport to address all of the safety concerns, if any, associated with its use. It is the responsibility of the user of this standard to establish appropriate safety and health practices and determine the applicability of regulatory limitations prior to use. Specific precautions are given in 8.2.

2. Referenced Documents

- 2.1 ASTM Standards:
- D 1436 Test Methods for Application of Emulsion Floor Polishes to Substrates for Testing Purposes³
- D 3153 Test Method for Recoatability of Water-Emulsion Floor Polishes³

3. Significance and Use

3.1 This test method is used to determine the effect of plasticizers in tile on the floor polish itself. If the floor polish is softened by the plasticizers in the tile it will become an adhesive and adhere to the metal glide that is placed on the polish under standard weights at standard temperatures. Various degrees of attack on the polish are evaluated by the damage to the tile underneath the polish.

4. Apparatus

- 4.1 Metal Glide Adhesion Tester.
- 4.2 Metal Glides⁴.
- 4.3 Oven, or other facility, capable of maintaining 37.8 \pm
- ¹ This test method is under the jurisdiction of ASTM Committee D21 on Polishes, and is the direct responsibility of Subcommittee D21.04 on Performance Tests
- Current edition approved May 15, 1993. Published July 1993. Originally published as D 3543 76. Last previous edition D 3543 87.
- ² The test method is empirical in that it allows a comparison of the *relative* performance of up to three polishes on the same substrate for each test. It also permits comparison of two polishes with an uncoated portion of the substrate for each test.
 - ³ Annual Book of ASTM Standards, Vol 15.04.
- 4 Metal glides, 0.035–in. cold roll temper 5, nickel plate, |n & -in. base diameter, available from Faultless Caster Corp., Evansville, IN, or their equivalent, have been found satisfactory.

- 2.8°C (100 \pm 5°F) and large enough to accommodate the metal glide adhesion tester.
- 4.4 Black Official Vinyl Composition Tile, 304.8 by 304.8 mm (12 by 12 in.).⁵
 - 4.5 Steel Wool (00 grade or finer).

5. Description of Metal Glide Adhesion Apparatus⁶

- 5.1 The test apparatus (Figs. 1-3) consists of three basic parts: a housing frame, a support cover, and nine brass weights and metal glides.
- 5.1.1 The housing frame consists of base plate A, frame sections C and D, all made of plastic, and support plate B, made of plate glass (see Fig. 1).
- 5.1.2 The support cover is constructed of plastic and fits snugly onto the housing frame. The nine tubes allow for supporting and positioning of up to nine brass weights (see Fig. 2)
- 5.1.3 Brass weights are provided with a recessed magnet⁷ at one end to accommodate the metal glides and provide ease of handling (see Fig. 3). Each brass weight should weigh 1360 \pm 5 g.

6. Reagents

- 6.1 Wax Stripping Solution.
- 6.2 Acetone.

7. Samples

7.1 Floor polish (or polishes) to be tested.

8. Preparation of Tiles and Metal Glides

- 8.1 Clean the test tiles in accordance with Test Method D 3153, paragraph 9.1.2. Rinse thoroughly with water and dry at room temperature.
- 8.2 Clean the metal glides with acetone prior to each test. (**Warning**—Acetone is highly flammable. Keep away from heat, open flames, and lit smoking products.)
 - 8.3 Divide tile into thirds; this provides testing space for

⁵ Available from Chemical Specialties Manufacturers Assoc., 1913 Eye St., N.W. Washington, DC 20006.

⁶ The preferred material for constructing housing frame and support cover is plastic such as poly(methyl methacrylate). However, other materials of construction may be used provided that variables are not introduced due to warping or bending.

⁷ Magnets such as General Electric Sintered Alnico 2 Magnet Sleeve. Catalog No. 22A25B, 0.400 in. long, 0.270-in. in outside diameter, 0.110-in. in inside diameter, have been found satisfactory.

D 3543 – 93 (2002)

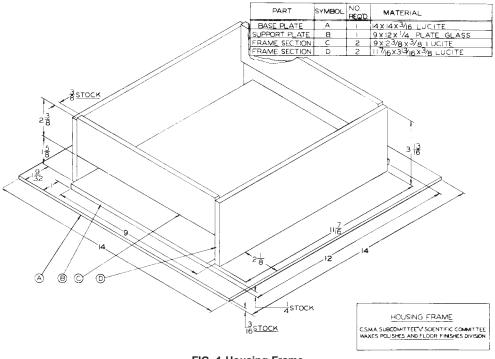


FIG. 1 Housing Frame

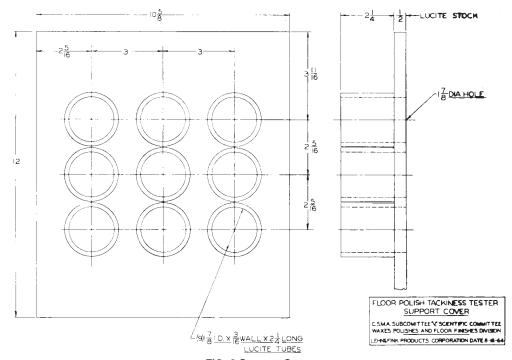


FIG. 2 Support Cover

two test samples and control polish known to pass the test.

9. Procedure

9.1 Coat the tile with polish (Test Methods D 1436, Method B) and allow to dry for 2 h at room temperature. Apply a second coat of polish and allow to dry for 4 h at room temperature.

- 9.2 Place the prepared tile on support plate *B*. Place the support cover on the frame. Place three brass weights with metal glides on each polish (or uncoated portion of tile) by inserting into the tubes of the support cover so the metal glides are in contact with the tile. The 1360-g weights provide a pressure of 7.25 psi (50 kPa) of contact surface.
 - 9.3 Place the entire assembly in a 37.8 \pm 2.8°C (100 \pm 5°F)

D 3543 – 93 (2002)

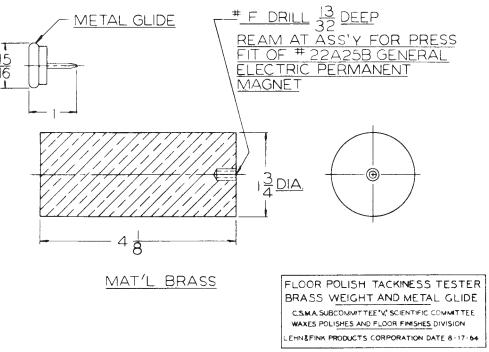


FIG. 3 Brass Weight and Metal Glider

environment for 16 h. If relative humidity is specified as part of the comparison study for a given series, adjust it accordingly and record.

9.4 After 16-h exposure, remove the entire assembly from the 37.8 \pm 2.8°C (100 \pm 5°F) environment and allow to cool to room temperature. Lift the metal glides from the tile with a smooth steady pull in the direction perpendicular to the tile.

10. Rating

- 10.1 *Good*—Very slight or no adhesion, no damage to polish film or tile.
- 10.2 *Fair*—Definite adhesion, some damage to polish film but no damage to tile.
 - 10.3 *Poor*—Damage to tile.

11. Report

11.1 Manufacturer, type, and history of tile.

- 11.2 Test conditions—temperature and relative humidity, if required.
- 11.3 Degree of adhesion (as in Section 10) for each polish or the uncoated tile.

12. Precision and Bias

- 12.1 This test method is repeatable and shows the relative amount of damage from tiles that may vary in composition. There is good interlaboratory correlation.
- 12.2 Since there is no accepted reference material suitable for determining the bias for this test method for measuring metal-glide adhesion, bias has not been determined.

13. Keywords

13.1 adhesion; brass weights; emulsion; metal glide; plasticizers; polish; OVCT; wax

ASTM International takes no position respecting the validity of any patent rights asserted in connection with any item mentioned in this standard. Users of this standard are expressly advised that determination of the validity of any such patent rights, and the risk of infringement of such rights, are entirely their own responsibility.

This standard is subject to revision at any time by the responsible technical committee and must be reviewed every five years and if not revised, either reapproved or withdrawn. Your comments are invited either for revision of this standard or for additional standards and should be addressed to ASTM International Headquarters. Your comments will receive careful consideration at a meeting of the responsible technical committee, which you may attend. If you feel that your comments have not received a fair hearing you should make your views known to the ASTM Committee on Standards, at the address shown below.

This standard is copyrighted by ASTM International, 100 Barr Harbor Drive, PO Box C700, West Conshohocken, PA 19428-2959, United States. Individual reprints (single or multiple copies) of this standard may be obtained by contacting ASTM at the above address or at 610-832-9585 (phone), 610-832-9555 (fax), or service@astm.org (e-mail); or through the ASTM website (www.astm.org).