

Designation: F 1070 - 87 (Reapproved 1999)

Standard Specification for Doors, Non-Tight, for Marine Use¹

This standard is issued under the fixed designation F 1070; the number immediately following the designation indicates the year of original adoption or, in the case of revision, the year of last revision. A number in parentheses indicates the year of last reapproval. A superscript epsilon (ϵ) indicates an editorial change since the last revision or reapproval.

1. Scope

- 1.1 This specification to be used in conjunction with Specification F 1073, covers the principal dimensions and the mechanical requirements for manufacturing steel, aluminum, and glass-reinforced plastic non-tight, personnel doors and dutch doors, with the exception of joiner, joiner dutch doors, and expanded metal doors, for marine use.
 - 1.2 The doors will be used in non-tight bulkheads.
- 1.3 When fire protection requirements are applicable to the location of these doors, then the use of aluminum and glass-reinforced plastic doors shall be unacceptable.
- 1.4 The values stated in inch-pound units are to be regarded as the standard. The values given in parentheses are for information only.

2. Referenced Documents

2.1 ASTM Standards:

A 36/A 36M Specification for Carbon Structural Steel²
A 131/A 131M Specification for Structural Steel for Ships²
B 209 Specification for Aluminum and Aluminum-Alloy Sheet and Plate³

F 1073 Specification for Door Fittings, for Watertight/ Gastight/Airtight, Weathertight, and Non-Tight Doors, for Marine Use⁴

2.2 ABS Standard:

Rules for Building and Classing Steel Vessels⁵

2.3 Military Standards:

MIL-P-17549 Plastic Laminates, Fibrous Glass Reinforced, Marine Structural⁶

MIL-R-21607 Resins, Polyester Low-Pressure Laminating, Fire Retardant⁶

MIL-P-24441 Epoxy-Polyamide Paint⁶

MIL-C-81706 Coating, Aluminum and Aluminum Alloys⁶ TT-E-490 Enamel, Silicone Alkyd Copolymer, Semi-gloss, Exterior⁶

DoD-STD-2138 Metal Sprayed Coating Systems for Corrosion Protection⁶

3. Ordering Information

- 3.1 Ordering for doors under this specification shall include the following:
 - 3.1.1 Type of door and material (see Table 1 and Figs. 1-3),
 - 3.1.2 Nominal and ASTM designations,
- 3.1.3 Quantity, hand of door (right hand or left hand, or both), and
- 3.1.4 Optional items, such as fixed lights, door locks, to be indicated.
- 3.2 Inspection and acceptance of doors shall be agreed upon between the purchaser and the supplier.

4. Materials and Manufacture

- 4.1 The materials and specifications shall be as given in Table 1.
- 4.2 Glass-reinforced plastic (GRP) material of doors shall meet the requirements of MIL-P-17549, Grade 1. In addition, laminate must have the flammability limits equal to the requirements for Grade 2, Class A of MIL-R-21607.

5. Construction, Shape, and Dimensions

- 5.1 The construction, shape, and clear opening dimensions shall be as shown in Tables 1 and 2 and Figs. 1-3 and conform to the following requirements:
- 5.1.1 A right-hand opening door shall be construed as one that opens towards you with hinges located on right side of door. A left-hand opening is similar but with hinges on the left.
- 5.1.2 The size of the door opening and shape shall be as given in Table 2.
- 5.1.3 Figs. 1 and 2 show the right-hand opening, and in the case of left-hand opening, the arrangement of fittings shall be reversed.
- 5.1.4 The position of the grab handles shall be located on the center of the height of both sides of the door; in the case of dutch doors, the location of the grab handles shall be suitably positioned in the top panel.

¹ This specification is under the jurisdiction of ASTM Committee F25 on Ships and Marine Technology and is the direct responsibility of Subcommittee F25.03 on Outfitting.

Current edition approved Aug. 28, 1987. Published October 1987.

² Annual Book of ASTM Standards, Vol 01.04.

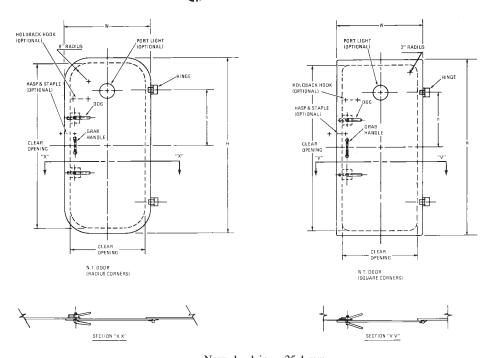
³ Annual Book of ASTM Standards, Vol 02.02.

⁴ Annual Book of ASTM Standards, Vol 01.07.

⁵ Available from American Bureau of Shipping, ABS Plaza, 16855 Northchase Dr., Houston, TX 77060.

⁶ Available from Standardization Documents Order Desk, Bldg. 4 Section D, 700 Robbins Ave., Philadelphia, PA 19111-5094, Attn: NPODS.

F 1070 – 87 (1999)



 $\label{eq:Note_norm} Note \ 1\text{---}1 \ in. = 25.4 \ mm.$ FIG. 1 Non-Tight Doors (Square Corners)

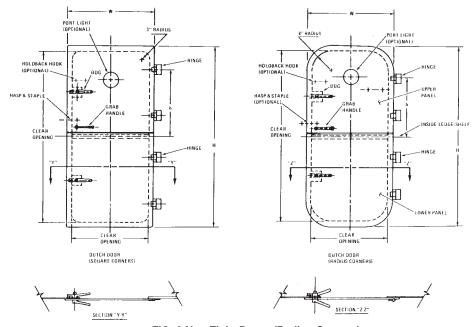


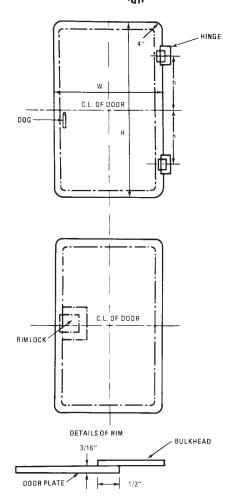
FIG. 2 Non-Tight Doors (Radius Corners)

- 5.1.5 The material of the standard door components shall be as shown in Table 1.
- 5.1.6 Doors shall be fitted with dogs, hinges, hasp and staple assemblies, grab handles, label plates, and hook assemblies; for details, see Specification F 1073.
- 5.1.7 Welding shall be done in accordance with the Rules of American Bureau of Shipping.

6. Workmanship, Finish, and Appearance

- 6.1 All sharp and ragged edges shall be ground flush and removed for personnel protection.
- 6.2 Pretreatment and priming of door components shall be as follows:

F 1070 – 87 (1999)



- 1) FIGURE SHOWS RIGHT HAND OPENING (RH) IN CASE OF LEFT HAND OPENING (LH) ARRANGEMNET OF FITTINGS SHALL BE REVERSED RIGHT SIDE LEFT
- 2) A HOOK SHALL BE FITTED TO THE DOOR. SEE ASTM NO. F 1073
- 3) EITHER A DOG OR RIMLOCK MAY BE USED FOR DOOR

Note 1—2.2 lb = 1 kg. Note 2—1 in. = 25.4 mm.

FIG. 3 Ships Non-Tight Steel Doors

TABLE 1 Standard Door Materials

Number	Component	Mild Steel	Aluminum	Glass-Reinforced Plastic (GRP)	
1	door panel	Specifications A 36/A 36M or A 131/A 131M	Specification B 209	MIL-P-17549, Grade 1	
2	stiffeners	Specifications A 36/A 36M or A 131/A 131M	Specification B 209	integral	

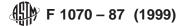
TABLE 2 Door—Non-Tight

UNITS: INCHES

Note 1—1 in. = 25.4 mm.

Nominal No.	Size of Opening		Door			Calculated
	Width	Height	W	Н	h	Mass, Ib
2654		54		55	16.5	83
2666	26	66	27	67	25.5	101
3060		60		61	22	105
3063	30	63	31	64	24	110
3066		66		67	25.5	116

- 6.2.1 Steel doors and components shall be coated with inorganic zinc-rich primer SSPC Paint 20 Type I-C at 1.5 to 3.0 mil (MDFT), both sides before assembly, following surface preparation in accordance with the manufacturer's instructions.
- 6.2.2 Aluminum doors and components are to be pretreated with wash primer coating followed with lead-free, chromate-free, anticorrosion prime coating. Pretreatment and primer are to be applied before assembly, following surface preparation, in accordance with the manufacturer's instructions.



6.2.3 GRP doors and components are to have color tint "haze gray" painted upon completion of the molding process.

7. Product Marking

- 7.1 Each door shall be marked with the purchase order number by attaching a CRES label plate to the door panel using letters at least ½ in. (12.7 mm) high, indicating the ASTM designation number, nominal number, thickness of door plate, and direction of opening. Other markings may be in paint.
- 7.2 Label plates shall be screwed or bolted to the door panel on steel and aluminum doors.

7.3 GRP door label plates shall be affixed to the door with epoxy.

8. Packaging and Package Marking

8.1 Doors shall be crated or attached to a pallet in a manner acceptable for shipment by a common carrier. The door and door frame assembly shall be shipped as one unit, with gasket protected from knife edge by an inserted partition.

9. Keywords

9.1 doors; dutch doors; marine; non-tight doors; personnel doors; ship

SUPPLEMENTARY REQUIREMENTS

The following supplementary requirements shall apply only when specified by the contract or order.

S1. Pretreatment and Priming of Door Components

S1.1 Pretreatment and priming of door components shall consist of metal spray coating in accordance with DoD-STD-2138, Type II, on both sides before assembly.

S2. Aluminum Doors and Components

S2.1 Aluminum doors and components shall be treated with a chemical conversion coating MIL-C-81706, followed with a

second coat of epoxy polyamide primer (Formula 150 of MIL-P-24441) alkyd haze gray (TT-E-490 or equal). Coating to be applied before assembly, following surface preparation, in accordance with the manufacturer's instruction.

ASTM International takes no position respecting the validity of any patent rights asserted in connection with any item mentioned in this standard. Users of this standard are expressly advised that determination of the validity of any such patent rights, and the risk of infringement of such rights, are entirely their own responsibility.

This standard is subject to revision at any time by the responsible technical committee and must be reviewed every five years and if not revised, either reapproved or withdrawn. Your comments are invited either for revision of this standard or for additional standards and should be addressed to ASTM International Headquarters. Your comments will receive careful consideration at a meeting of the responsible technical committee, which you may attend. If you feel that your comments have not received a fair hearing you should make your views known to the ASTM Committee on Standards, at the address shown below.

This standard is copyrighted by ASTM International, 100 Barr Harbor Drive, PO Box C700, West Conshohocken, PA 19428-2959, United States. Individual reprints (single or multiple copies) of this standard may be obtained by contacting ASTM at the above address or at 610-832-9585 (phone), 610-832-9555 (fax), or service@astm.org (e-mail); or through the ASTM website (www.astm.org).